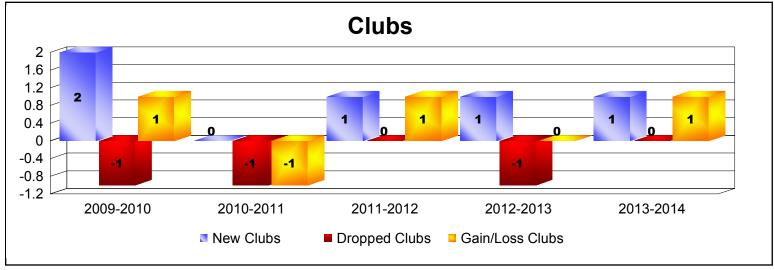
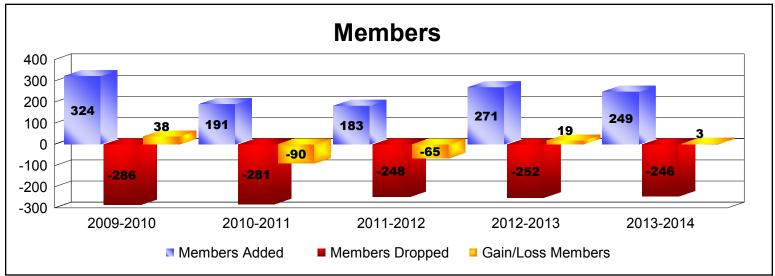
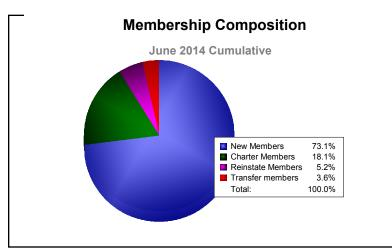
District 4 A2

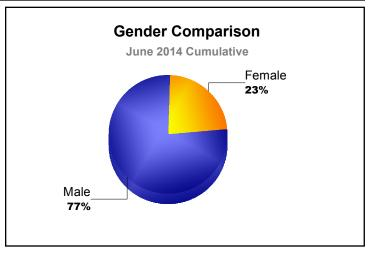
As of June 2014 Cumulative

Year	New Clubs	Dropped Clubs	Gain/ Loss Clubs	New Members	Charter Members	Reinstate Members	Transfer Members	Total Member Added	Total Members Dropped	Gain/ Loss Members
2009-2010	2	-1	1	224	71	14	15	324	-286	38
2010-2011	0	-1	-1	148	0	25	18	191	-281	-90
2011-2012	1	0	1	147	20	12	4	183	-248	-65
2012-2013	1	-1	0	223	25	7	16	271	-252	19
2013-2014	1	0	1	182	45	13	9	249	-246	3
Average	1	-1	0	185	32	14	12	244	-263	-19









MBR0065 Page 1 of 1 9/2/2014 12:28:19PM